

Community Health Assessment Survey **BURGEO AREA RESULTS** 2019-2020

55



84%



MAJORITY FROM BURGEO

37%

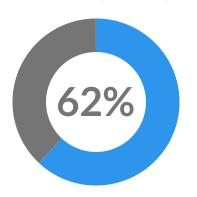


MAJORITY IN THE 76+ AGE GROUP

HEALTH INFORMATION

BURGEO AREA

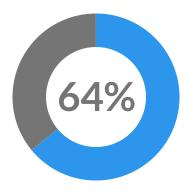
RESPONDENTS FROM



SEARCH THE INTERNET

Majority (62%) of respondents search the internet when they are looking for health related information

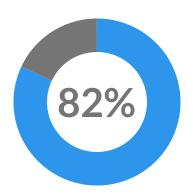
HEALTH SERVICES



SATISFACTION

Majority (64%) of respondents were satisfied or very satisfied with health care services they used in the past 12 months

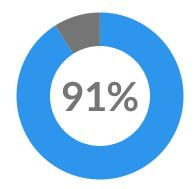
ACCESS



REQUIRED HEALTH SERVICES

Majority (82%) of respondents indicated they were able to access a required health service

HEALTH STATUS



PHYSICAL HEALTH

Majority (91%) of respondents reported their physical health was excellent or very good

TOP THREE COMMUNITY CONCERNS:

- 1. Cost of living (27%)
- 2. Addictions, bullying, and mental health or residents (16%)
- 3. Chronic disease (15%)

TOP THREE BEHAVIORS TO IMPROVE HEALTH:

- 1. Physical activity (95%)
- 2. Eat healthier (88%)
- 3. Reduce stress (83%)

TOP THREE WAYS WESTERN HEALTH CAN MAKE A DIFFERENCE:

- 1. Easier access and improved wait times for specialists
- 2. Increased services in the local area
- 3. Increase staffing

For the full regional and individual primary health care reports, visit the Western Health website.